DJE - Gold & Ressourcen XP (EUR)

Opportunities in precious metals and commodity markets



Fund Facts	
ISIN	LU0383654950
WKN	A0Q8D1
Asset Class	Fund Sector Equity Precious Metals
Minimum Equity	51%
Partial Exemption of Income ¹	30%
Investment Company ²	DJE Investment S.A.
Fund Management	DJE Kapital AG
Type of Share	payout ²
Financial Year	01/01 - 31/12
Launch Date	04/12/2017
Fund Currency	EUR
Fund Size (31/05/2024)	82.29 million EUR
TER p.a. (29/12/2023) ²	1.05%

This sub-fund/fund promotes ESG features in accordance with Article 8 of the Disclosure Regulation (EU Nr. 2019/2088).³

Ratings & Awards⁴ (31/05/2024)

Morningstar Rating Overall⁵

Alternative Investment Award Austria 2024

1st place in the category "Equity Funds Precious Motals"

Mountain View Fund Awards 2023

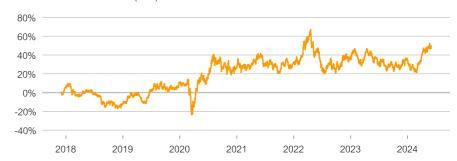
1st place - Equity Funds Sector Precious Metals

Investment Strategy

The DJE - Gold & Ressourcen is a thematic global equity fund. The concentrated portfolio of 50-70 stocks focuses on companies in the mining, processing and marketing of gold. Equities from the broader commodities universe, such as diversified mining companies, non-ferrous metals, oil and gas, can also be added for further diversification. The investment strategy is completely independent from any benchmark requirements and the share of gold mining stocks can vary between 30 and 100%. With gold as the investment focus, the fund offers diversification and a lower correlation to traditional investment strategies.

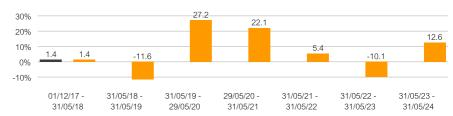
Performance in % since inception (01/12/2017)

DJE - Gold & Ressourcen XP (EUR)



Rolling Performance over 10 Years in %

- Fund (net) in consideration with the maximum issue surcharge of 0.00%
- Fund (gross) DJE Gold & Ressourcen XP (EUR)



Performance in %

	MTD	YTD	1 Yr	3 Yrs	5 Yrs	10 Yrs	SI
Fund	0.39%	10.32%	12.60%	6.77%	65.79%	-	48.53%
Fund p.a.	-	-	-	2.21%	10.64%	-	6.28%

Source for all performance data: Anevis Solutions GmbH, own illustration. As at: 31/05/2024.

The Funds are actively managed by DJE and, where a benchmark index is indicated, without reference to it. The presented charts and tables concerning performance are based on our own calculations according to the gross performance (BVI) method² and illustrate past development. Past performance is not indicative for future returns. The BVI method takes into account all costs incurred at the fund level (e.g. management fees), the net performance and the issue fee. Additional individual costs may be incurred at the customer level (e.g. custodian fees, commission and other charges). Model calculation (net): an investor wishes to purchase shares for Euro 1,000. With a maximum issue surcharge of 0.00%, he has to spend a one-off amount of Euro 0.00 when making the purchase. In addition, there may be custodian costs that reduce performance. The custodian costs are decided by your bank's price list and service charges

Page 1 | 4 www.dje.de

^{1 |} The fiscal treatment depends on the personal circumstances of the respective client and can be subject of change in the future.

 $^{2\}mid$ see also on (www.dje.de/DE_en/fonds/fondswissen/glossar) 3 \mid see also on (www.dje.de/en-de/company/about-us/Invest-sustainably/)

^{4 |} Awards and many years of experience do not guarantee investment success. Sources on homepage (https://www.dje.de/en-de/company/about-us/awards--ratinos/2023/)

DJE - Gold & Ressourcen XP (EUR)

Opportunities in precious metals and commodity markets



Asset Allocation in % of Fund Volume

Stocks	98.78%
Cash	1.22%
	As at: 31/05/2024.

The asset allocation may differ marginally from 100% due to the addition of rounded figures.

Country allocation total portfolio (% NAV)

Canada	32.98%
United States	17.70%
United Kingdom	11.91%
Australia	8.39%
South Africa	5.15%
	As at: 31/05/2024.

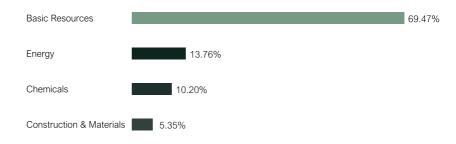
Fund Prices per 31/05/2024

Bid	146.66 EUR
Offer	146.66 EUR

Fees¹

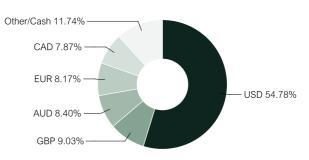
Initial Charge	0.00%
Management Fee p.a.	0.65%
Custodian Fee p.a	0.06%

Top 10 Equity Sectors in % of Fund Volume



As at: 31/05/2024.

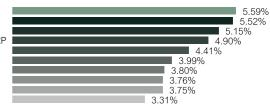
Currency Exposure (% NAV)



Data: Anevis Solutions GmbH, own illustration. As at: 31/05/2024. Note: Cash position is included here because it is not assigned to any country or currency.

Top Ten Holdings in % of Fund Volume

AGNICO-EAGLE MINES LTD
NEWMONT GOLDCORP CORP
GOLD FIELDS LTD-SPONS ADR
WHEATON PRECIOUS METALS CORP
KINROSS GOLD CORP
EVOLUTION MINING LTD
NORTHERN STAR RESOURCES LTD
HOLCIM LTD
PAN AMERICAN SILVER CORP
ALAMOS GOLD INC-CLASS A



As at: 31/05/2024. When buying a fund, one acquires shares in the said fund, which invests in securities such as shares and/or in bonds, but not the securities themselves.

Risk Measures¹

Standard Deviation (2 years)	21.10%	Maximum Drawdown (1 year)	-11.81%
Value at Risk (99% / 20 days)	-13.51%	Sharpe Ratio (2 years)	0.00

As at: 31/05/2024.

Target Group

The Fund is Suitable for Investors

- + with a longer-term investment horizon
- + who seek to focus their equity investments on gold producers and commodity stocks
- + who wish to minimise risk in comparison to direct investment in individual stocks in the gold and commodities sectors

The Fund is not Suitable for Investors

- with a short-term investment horizon
- who seek safe returns
- who are not prepared to accept increased volatility and temporary losses

Page 2 | 4 www.dje.de

^{1 |} See Key Information Document (PRIIPs KID) under https://www.dje.de/en-de/investment-funds/productdetail/LU0383654950#downloads

DJE - Gold & Ressourcen XP (EUR)

Opportunities in precious metals and commodity markets



Evaluation by MSCI ESG Research MSCI ESG Rating (AAA-CCC) AA 7.5 ESG Quality Score (0-10) Environmental score (0-10) 4.3 Social score (0-10) 5.9 6.7 Governance score (0-10) ESG Rating compared to Peer Group 93.79% (100% = best value) Peer Group **Equity Sector Materials** (145 Funds) ESG Coverage 100.00% Weighted Average 420.61 Carbon Intensity



ESG Rating What it means

AAA, AA

(tCO2e / \$M sales)

Leader: The companies that the fund invests in show strong and/or improving management of financially relevant environmental, social and governance issues. These companies may be more resilient to disruptions arising from ESG events.

BBB, BB **Average:** The fund invests in companies that show average management of ESG issues, or in a mix of companies with both above-average and below-average ESG risk management.

B, CCC

Laggard: The fund is exposed to companies that do not demonstrate adequate management of the ESG risks that they face, or show worsening management of these issues. These companies may be more vulnerable to disruptions arising from ESG events.

Not Rated Companies in the fund's portfolio that are not yet rated by MSCI, but these are rated as part of our own analysis.

Source: MSCI ESG Research as at 31/05/2024 Information on the sustainability-relevant aspects of the funds can be found at www.dje.de/en-de/company/about-us/Invest-sustainably/

Investment Approach

The thematic and globally investing equity fund focuses on gold and precious metals, diversified commodity groups, base metal producers, chemical companies and oil & gas producers. The fund pursues a bottom-up approach with high-quality stock selection, focusing on the fundamental key financial indicators of the companies. We invest primarily in gold producers with a competitive cost structure that generate free cash flows even at lower gold prices. In general, negative or falling real interest rates are positive for tangible assets, particularly gold. Demand for gold is likely to rise if real interest rates are low or fall.

Investing in the complete cycle



Source: DJE Kapital AG. For illustrative purposes only.

Opportunities

- + In the long term, high upside potential for stocks of the gold and commodity sector
- + Exchange rate gains in global investments are possible
- + Increasing demand for physical gold due to declining confidence in established currencies and high demand from the emerging market jewelery sector; this should lead to higher gold prices and thus to higher prices for gold mining stocks

Risks

- Shares in the commodity and precious metals sector are generally more volatile than the overall market
- Currency risks resulting from a high proportion of foreign investments
- In addition to market price risks (equity and currency risks), there are country and credit risks

Page 3 | 4 www.dje.de

DJE - Gold & Ressourcen XP (EUR)

Opportunities in precious metals and commodity markets



Fund Manager



Stefan Breintner Responsible Since 04/12/2017

Stefan Breintner is Head of Research & Portfolio Management and, as an analyst, is responsible for the basic materials, chemicals, energy and construction & materials sectors. Since 2019, he has also been cofund manager of DJE's dividend strategies. The business economist has been with DJE since 2005.

DJE Kapital AG

DJE Kapital AG is part of the DJE Group, can draw on around 50 years of experience in asset management and is today one of the leading bank-independent financial service providers in German-speaking Europe. Our investment strategy, both in equities and bonds, is based on the FMM method developed in-house: a systematic analysis which takes three views on securities and the financial markets – fundamental, monetary and market-technical. DJE follows sustainability criteria when selecting securities, takes into account selected sustainable development goals, avoids or reduces adverse sustainability impacts and is a signatory to the United Nations "Principles for Responsible Investment".

Signatory of:



Contact

DJE Investment S.A. +352 2692522-0 info@dje.lu www.dje.lu DJE Kapital AG +49 89 790453-0 info@dje.de www.dje.de

5 | Morningstar, Inc. All Rights Reserved. The information contained herein: (1) is proprietary to Morningstar and/or its content providers; (2) may not be copied or distributed; and (3) is not warranted to be accurate, complete or timely. Neither Morningstar nor its content providers are responsible for any damages or losses arising from any use of this information. Past performance is no guarantee of future results.

Monthly Commentary

The DJE - Gold & Ressourcen rose by 0.39% in May. The XAU gold mining index rose by 8.94% in US dollar terms and by 7.26% in euro terms due to the depreciating US dollar. Gold mining shares thus outperformed the gold price itself, which rose by 1.80% in USD terms to 2,327.33 per troy ounce. In euro terms, the troy ounce rose by 0.13% to 2,147.48 euros. Towards the middle of the month, the price of gold had reached a record high of USD 2,450 per troy ounce as hopes of an interest rate cut in the USA strengthened on the back of lower inflation data. However, gold subsequently gave back some of its gains when stronger-than-expected US economic data and hawkish comments from the US Federal Reserve argued against interest rate cuts. The published minutes of the Federal Open Market Committee (FOMC) indicated that the current higher interest rates of 5.25% to 5.50% could be maintained for longer than expected. As a result, market expectations for the first interest rate cut were postponed by 25 basis points until December. Gold was greatly supported by central banks' gold purchases, which also increased in the first quarter of 2024. Further support for the gold price came from China: Chinese households have also been buying more gold again for some time, primarily as protection against a possible further devaluation of the Chinese currency. The highest positive performance contributions in May came from the positions of the two gold mining companies Kinross Gold and Agnico Eagle Mines as well as the uranium producer Cameco - all three companies from Canada. In contrast, the performance was negatively impacted by the positions in the German-American industrial gases manufacturer Linde, the British mining company Anglo American and the South African gold mining company Gold Fields, among others. The weighting of gold mining stocks was over 51% in the reporting period, which corresponds to an increase compared to the previous month (over 49%). The focus remains on solidly financed producers that generate positive free cash flows even at lower gold prices and also have some growth prospects. Broad-based commodity/chemical stocks generally underperformed gold mining stocks in May: the MSCI World Materials index rose by +1.48% and the CRB commodity index fell by -1.99% - both index figures in euro terms.

Legal Information

This is a marketing advertisement. Please read the prospectus of the relevant fund and the key information document (PRIIPs KID) before making a final investment decision. This also contains detailed informations on opportunities and risks. These documents can be obtained free of charge in German at www.dje.de under the relevant fund. A summary of investor rights can be accessed in German free of charge in electronic form on the website at www.dje.de/summary-of-investor-rights. The Funds described in this Marketing Announcement may have been notified for distribution in different EU Member States. Investors should note that the relevant management company may decide to discontinue the arrangements it has made for the distribution of the units of your funds in accordance with Directive 2009/65/EC and Article 32a of Directive 2011/61/EU. All information published here is for your information only, is subject to change and does not constitute investment advice or any other recommendation. The sole binding basis for the acquisition of the relevant fund is the above-mentioned documents in conjunction with the associated annual report and/or the semi-annual report. The statements contained in this document reflect the current assessment of DJE Kapital AG. The opinions expressed may change at any time without prior notice. All information in this overview has been provided with due care in accordance with the state of knowledge at the time of preparation. However, no guarantee or liability can be assumed for the correctness and completeness.

Page 4 | 4 www.dje.de